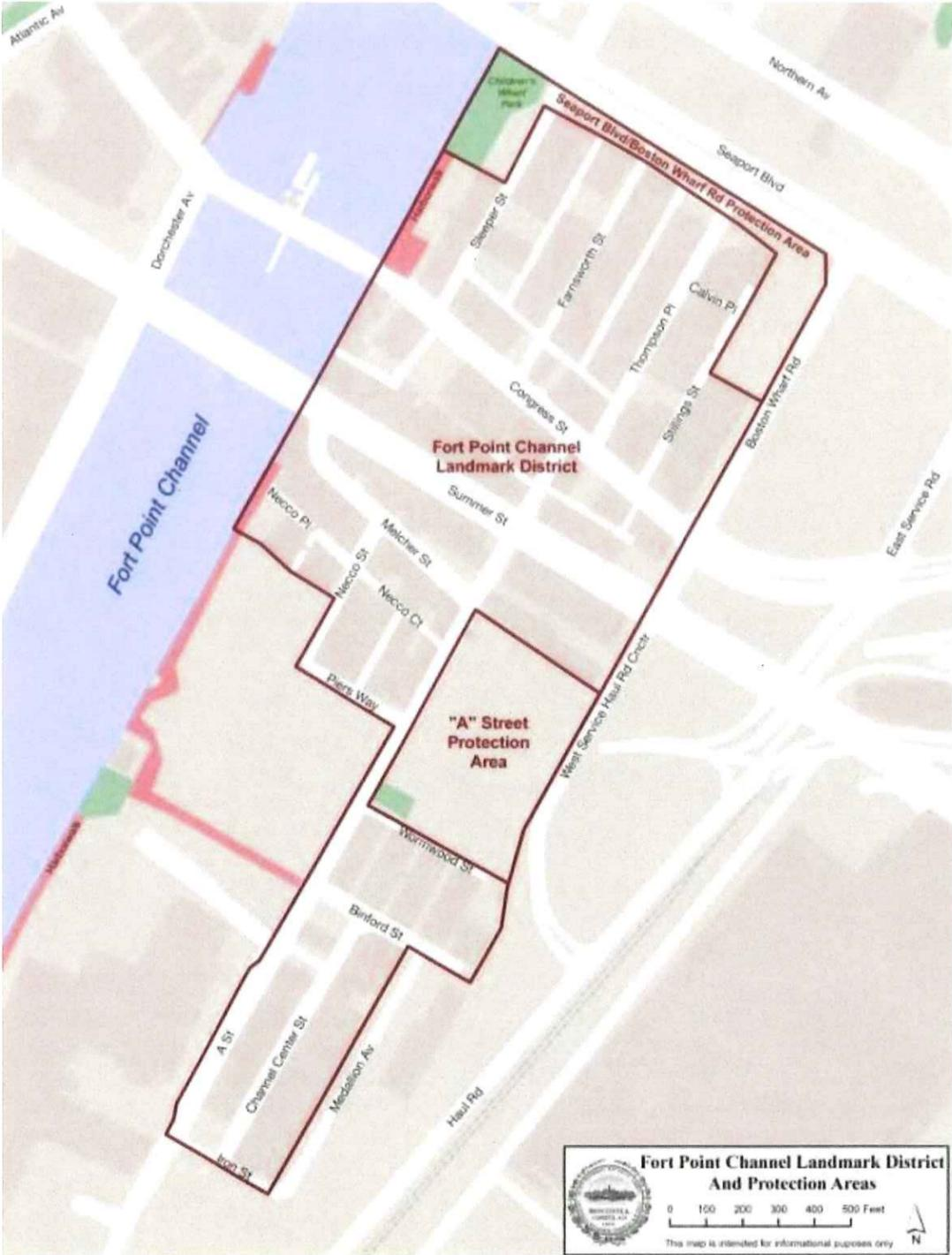




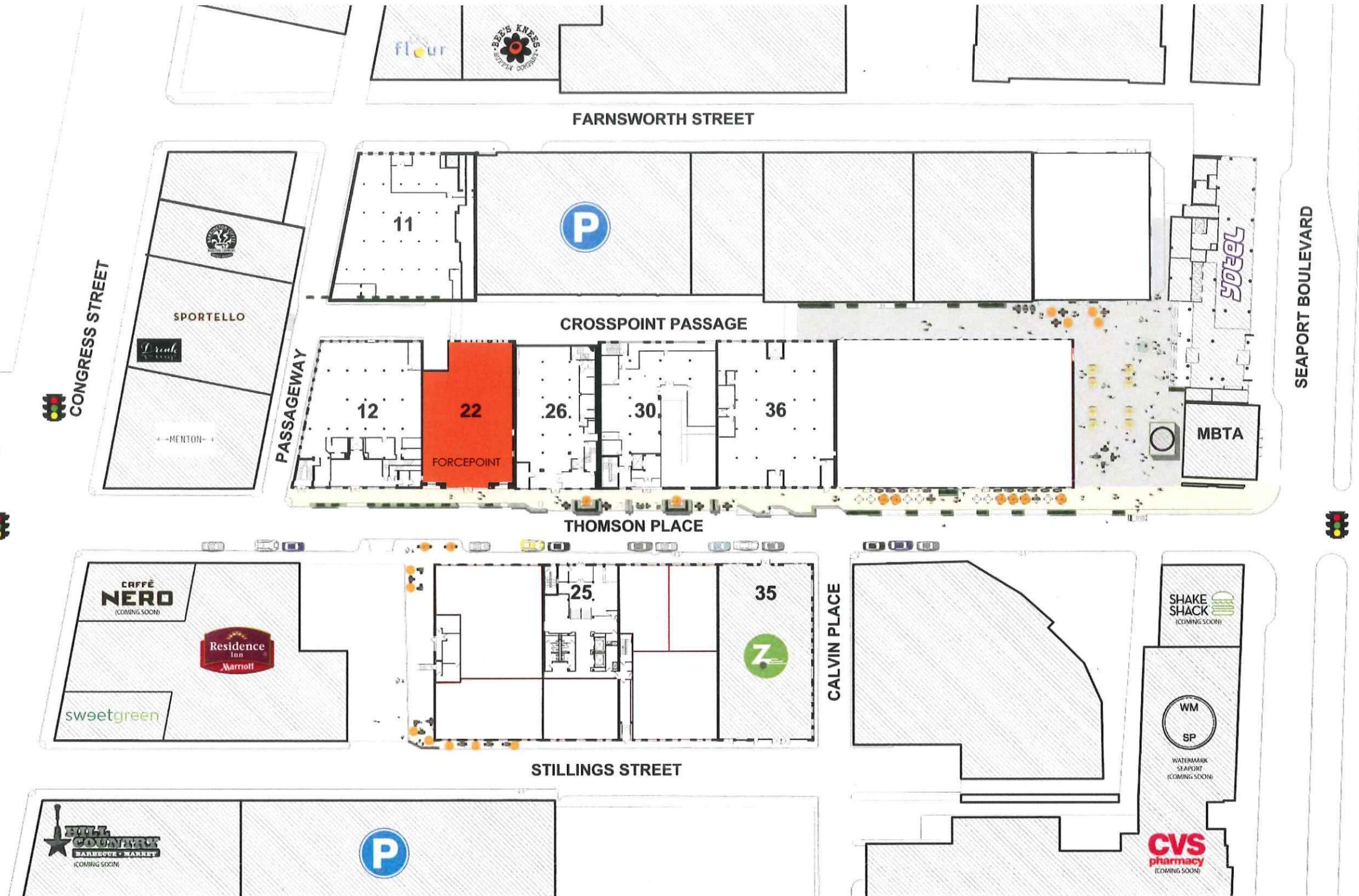
22 Thomson Place  
Boston, MA

SITE PLAN



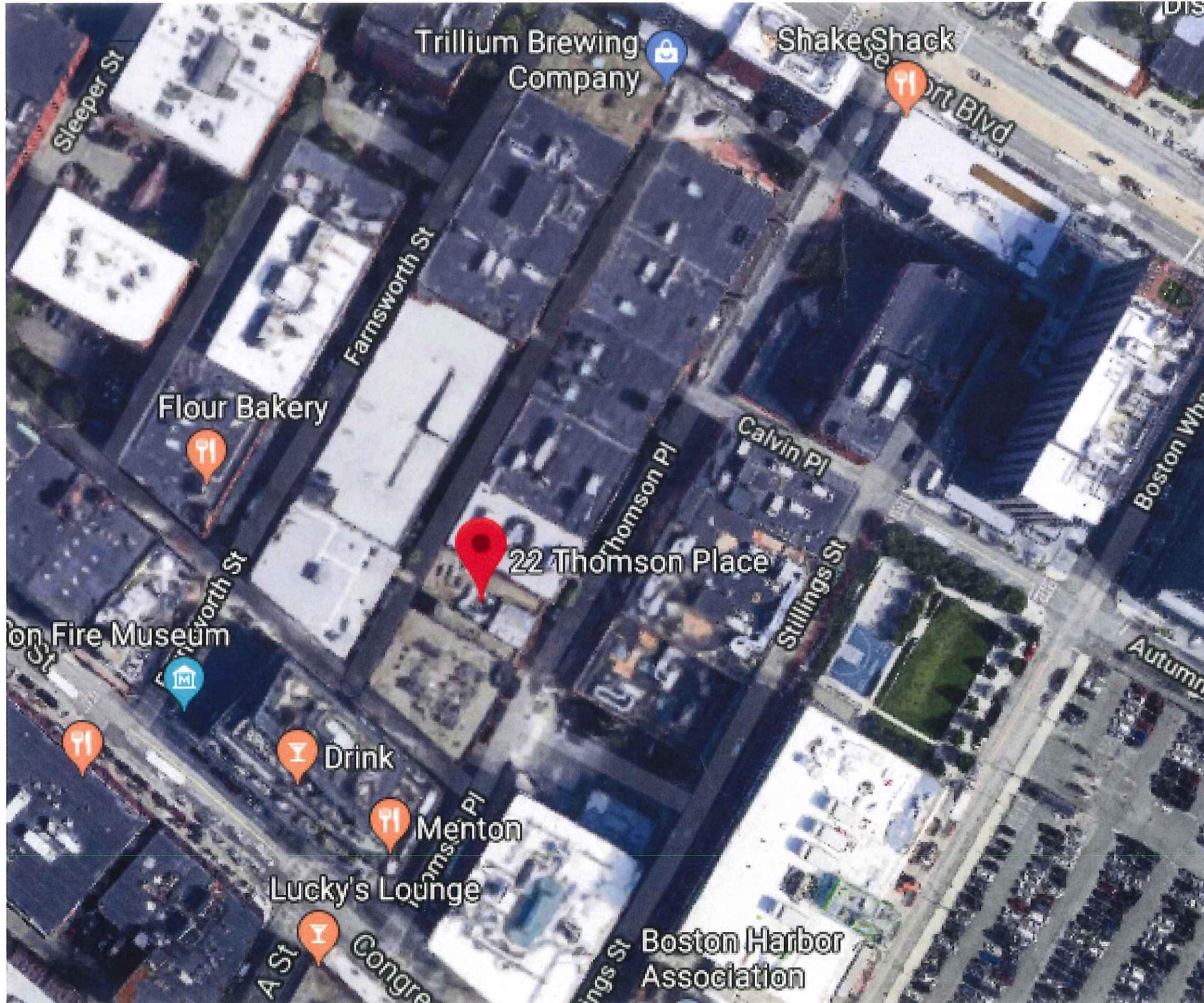
FORT POINT CHANNEL LANDMARK DISTRICT  
PROJECT LOCATION MAP

# SITE PLAN



SITE PLAN  
RETAIL ACTIVATION

SITE MAP



SIGN INVENTORY

| L# | EXISTING  | RECOMMENDATION | QTY |
|----|-----------|----------------|-----|
| 1  | Letterset | Letterset      | 1   |

## LOCATION 1A

Existing: Letterset



### SURVEY NOTES:

3' arc 25' long  
 12" 0.040" aluminum panels screwed to tubes in channel with button covers to hide screws  
 Overall panel 299" long x 12" tall  
 Screws 5/8" in from top and bottom 10.75" apart  
 Banner 70" Tall center of poles 72.5" top to bottom 38" wide  
 2.5" pole pockets  
 Window decal 12x24 window 35.75 wide

Recommendation: Letterset



### RECOMMENDATION SIGN INFORMATION:

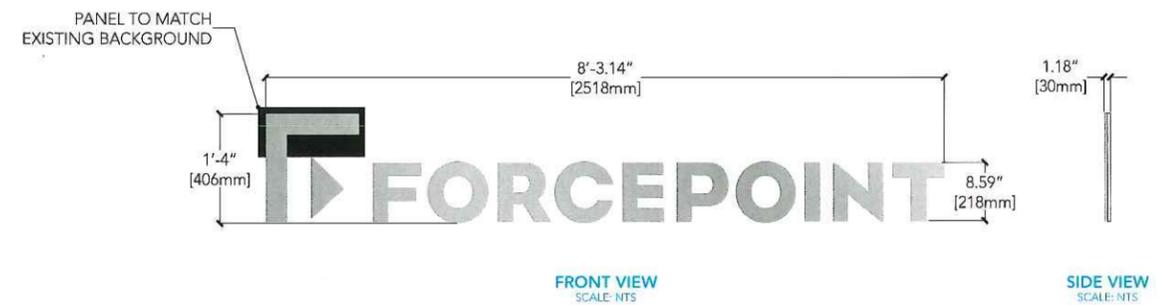
| Quantity | Square Footage | Illumination |
|----------|----------------|--------------|
| 1        | 11.02          | Side Lit     |
| Mounting |                | Fabrication  |
| Studs    |                | Maas & Roos  |

### INSTALLATION/REPAIR NOTES:

Remove existing letterset. Panel to be repaired and repainted to match existing color.  
 Install new letterset and backer panel.

PART #:

### SIGN DETAIL:



## LOCATION 1B

Existing: Letterset



### SURVEY NOTES:

3' arc 25' long  
 12" 0.040" aluminum panels screwed to tubes in channel with button covers to hide screws  
 Overall panel 299" long x 12" tall  
 Screws 5/8" in from top and bottom 10.75" apart  
 Banner 70" Tall center of poles 72.5" top to bottom 38" wide  
 2.5" pole pockets  
 Window decal 12x24 window 35.75 wide

Recommendation: Letterset



### RECOMMENDATION SIGN INFORMATION:

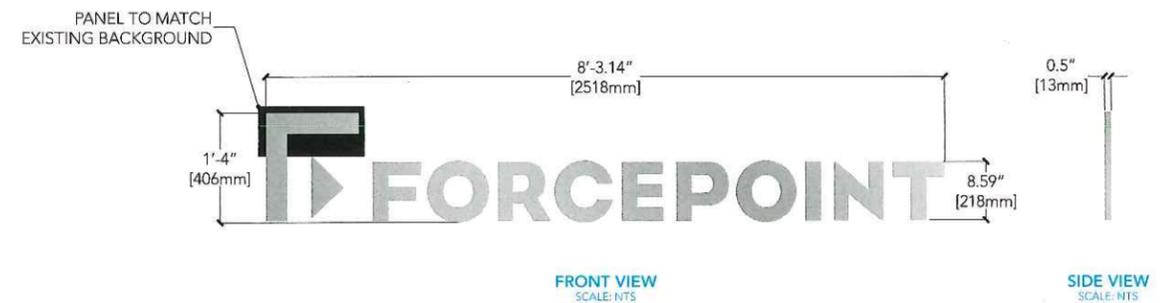
| Quantity | Square Footage       | Illumination |
|----------|----------------------|--------------|
| 1        | 11.02                | None         |
| Mounting | Fabrication          |              |
| Studs    | Flat Cut Out Letters |              |

### INSTALLATION/REPAIR NOTES:

Remove existing letterset. Panel to be repaired and repainted to match existing color.  
 Install new letterset and backer panel.

PART #:

### SIGN DETAIL:



**LOCATION 1C**

Existing: Letterset



**SURVEY NOTES:**  
 3' arc 25' long  
 12" 0.040" aluminum panels screwed to tubes in channel with button covers to hide screws  
 Overall panel 299" long x 12" tall  
 Screws 5/8" in from top and bottom 10.75" apart  
 Banner 70" Tall center of poles 72.5" top to bottom 38" wide  
 2.5" pole pockets  
 Window decal 12x24 window 35.75 wide

Recommendation: Letterset



**RECOMMENDATION SIGN INFORMATION:**

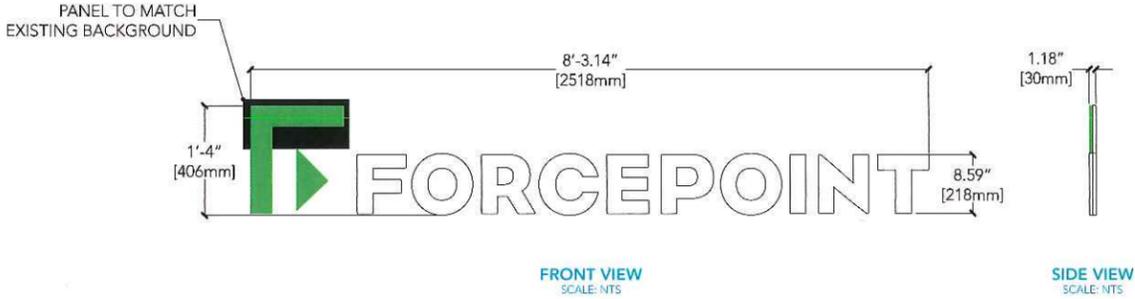
| Quantity | Square Footage | Illumination |
|----------|----------------|--------------|
| 1        | 11.02          | Side Lit     |
| Mounting | Fabrication    |              |
| Studs    | Maas & Roos    |              |

**INSTALLATION/REPAIR NOTES:**

Remove existing letterset. Panel to be repaired and repainted to match existing color. Install new letterset and backer panel.

**PART #:**

**SIGN DETAIL:**



## LOCATION 1D

Existing: Letterset



### SURVEY NOTES:

3' arc 25' long  
 12" 0.040" aluminum panels screwed to tubes in channel with button covers to hide screws  
 Overall panel 299" long x 12" tall  
 Screws 5/8" in from top and bottom 10.75" apart  
 Banner 70" Tall center of poles 72.5" top to bottom 38" wide  
 2.5" pole pockets  
 Window decal 12x24 window 35.75 wide

Recommendation: Letterset



### RECOMMENDATION SIGN INFORMATION:

| Quantity | Square Footage       | Illumination |
|----------|----------------------|--------------|
| 1        | 11.02                | None         |
| Mounting | Fabrication          |              |
| Studs    | Flat Cut Out Letters |              |

### INSTALLATION/REPAIR NOTES:

Remove existing letterset. Panel to be repaired and repainted to match existing color.  
 Install new letterset and backer panel.

PART #:

### SIGN DETAIL:

