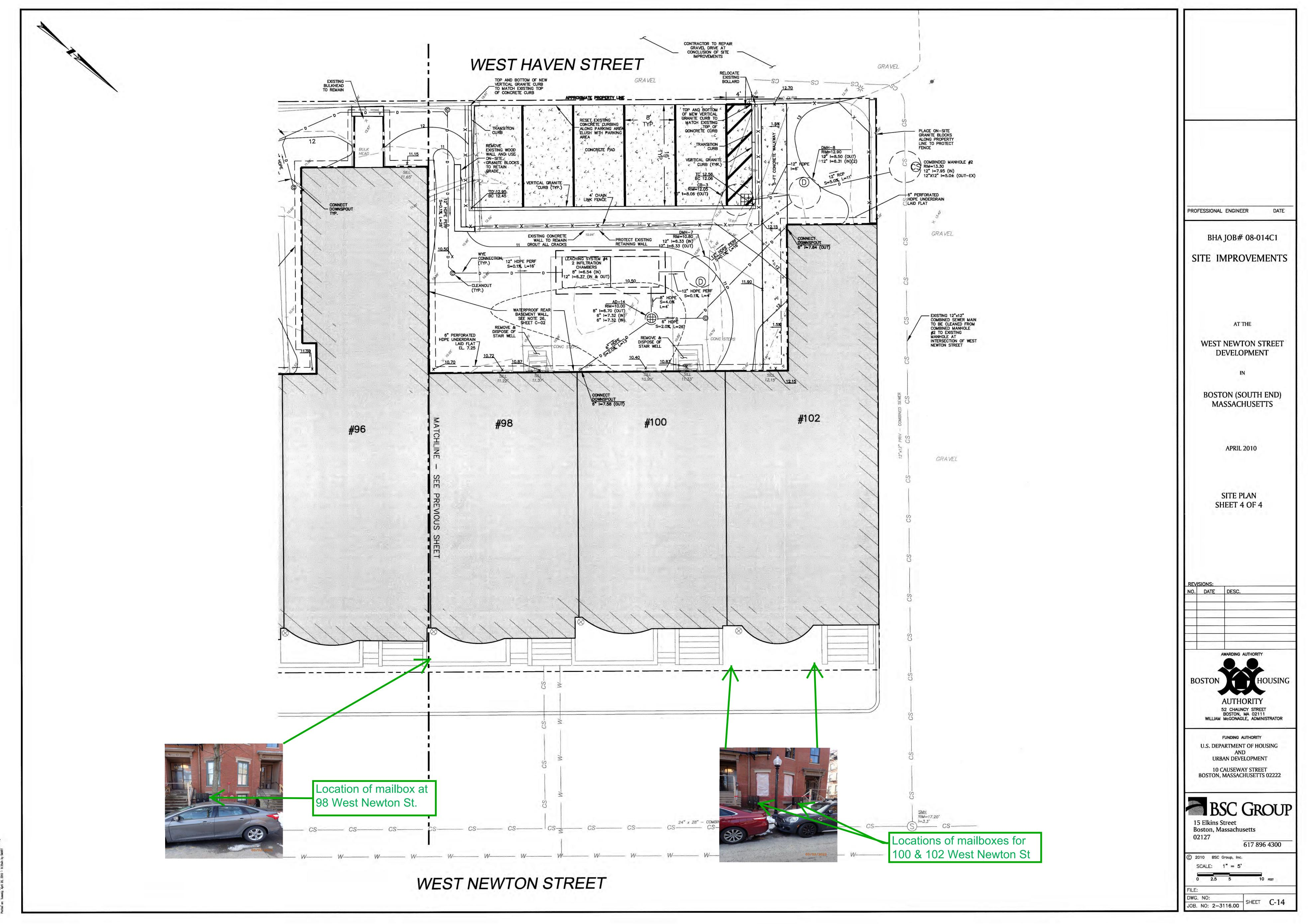
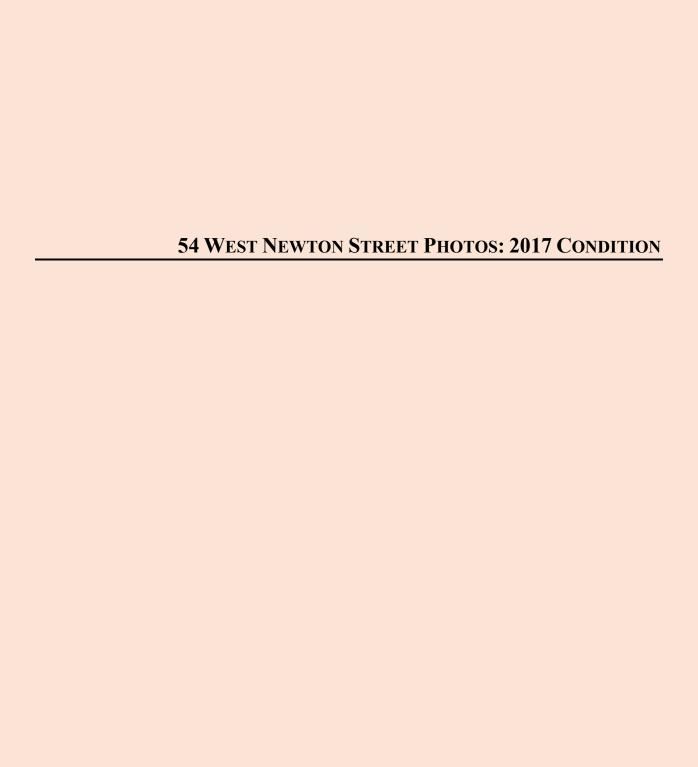


Drawing name: P:\Pri\2311600\CM_Drawings\2311600-SITE.dwg

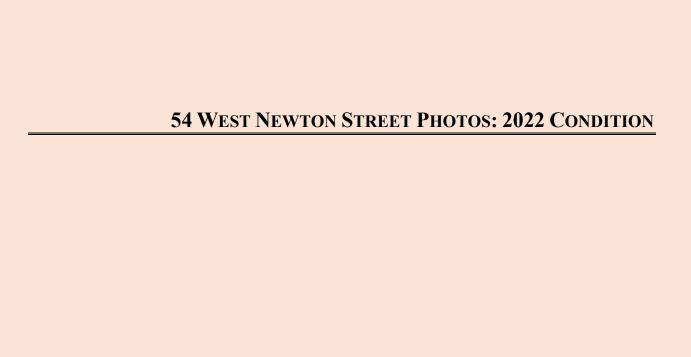


rawing name: P. VPr 1/2/3/1600 (GM) Drawings 2/3/11600-5/1E.dwg






54 West Newton Street






54-60 West Newton Street



54 West Newton Street







56 West Newton Street




56 West Newton Street

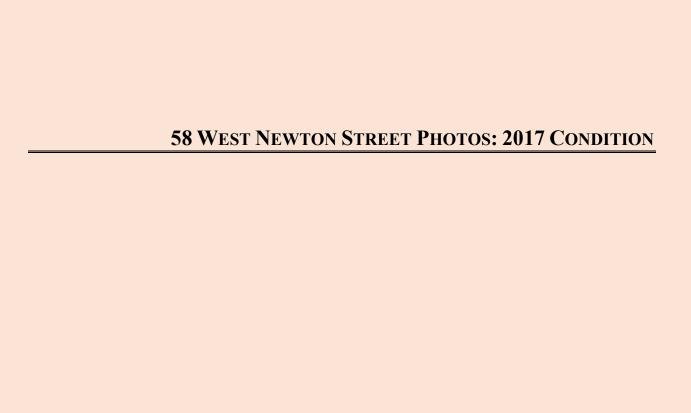





56 West Newton Street

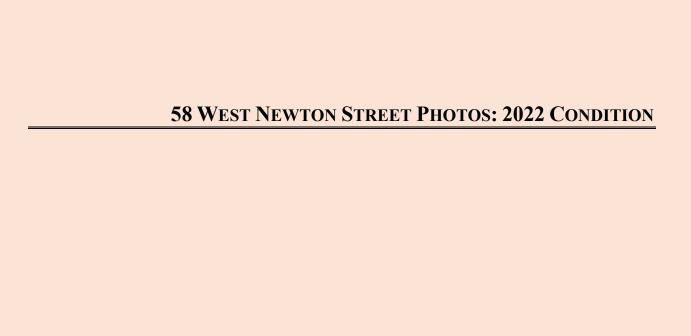


56 West Newton Street






58 West Newton Street

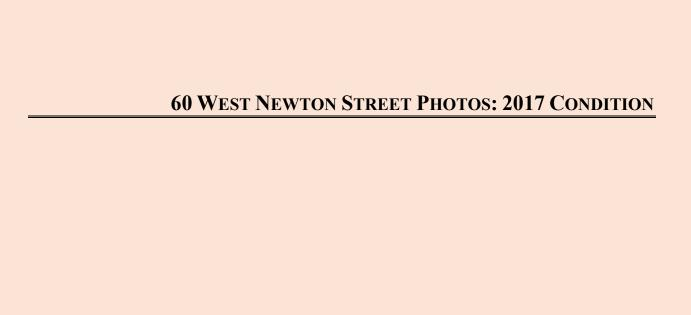





54-60 West Newton Street




58 West Newton Street






60 West Newton Street




60 West Newton Street (Google Street View)

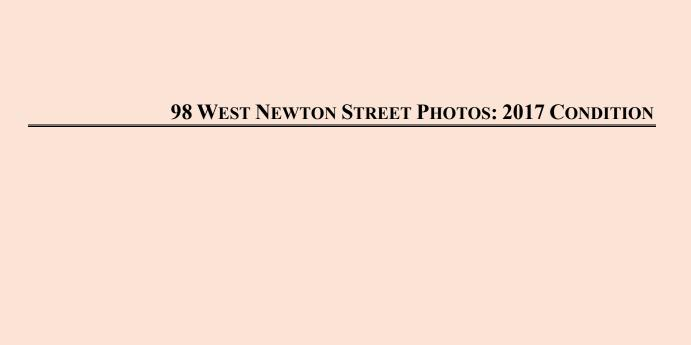




54-60 West Newton Street




60 West Newton Street






98 West Newton Street




98 West Newton Street

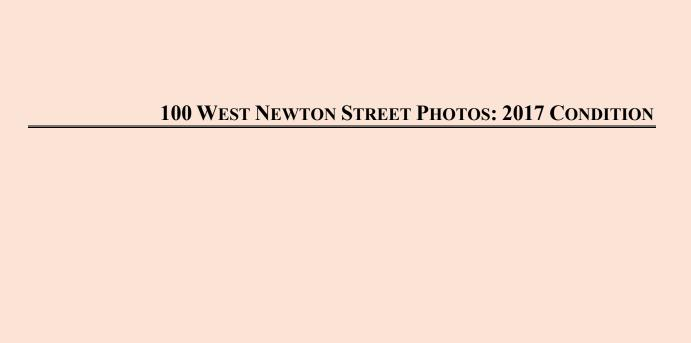




98 West Newton Street




98 West Newton Street






100 West Newton Street



100 West Newton Street

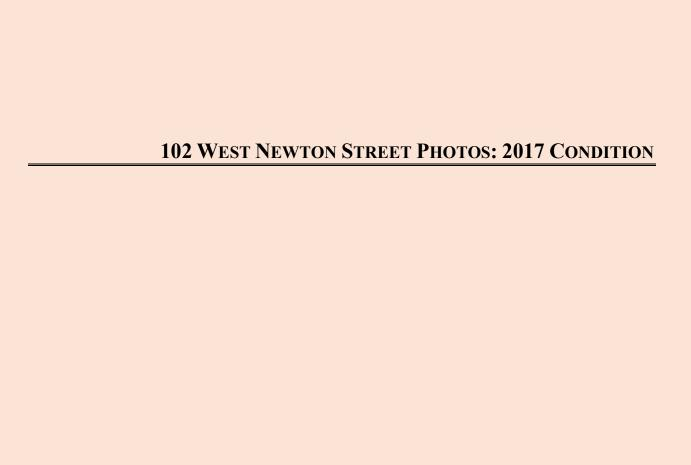




100 West Newton Street




100-102 West Newton Street







102 West Newton Street




102 West Newton Street (Google Street View)



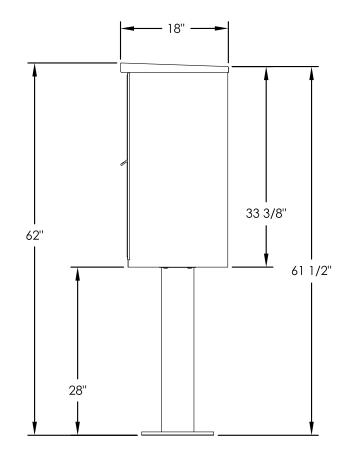


102 West Newton Street

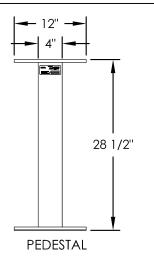


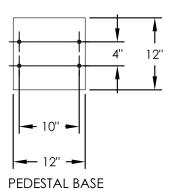
100-102 West Newton Street

US MAIL SUPPLY CLUSTER BOX UNIT DETAILS & USPS CORRESPONDENCE



SIDE VIEW





BOLT PATTERN

DOOR CHART

DOOR TYPE	DIMENSION (HEIGHT x WIDTH)
TENANT	3-3/8"x12-13/16"
10" PARCEL	10-1/4"x12-13/16"
13" PARCEL	13-3/4"x12-13/16"
OUTGOING SLOT	3/4"x11-3/4"

NOTES:

57 5/8"

30 1/8"

1. This unit is approved for USPS and private applications.

FRONT VIEW

30 1/2" -

∞02□

∞03□

⊕04□

∞01 □

56WN

∞02□

6 03□

∞04□

∞01□

° **⊕** °

2. Decorative mailbox accessories sold separately and are USPS Approved products.

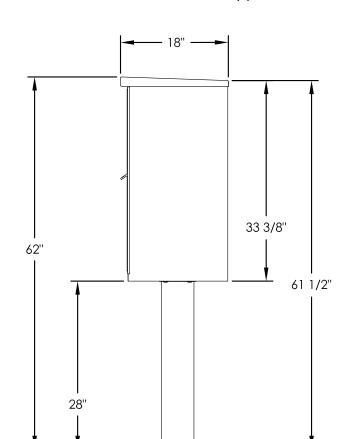
45"

- 3. Pedestal should be installed with included Rudder Pad; mounting hardware not included, refer to installation manual for recommendations.
- 4. Florence "F" series CBU is Officially Licensed by USPS: License#CDSEQ-08-B-0012

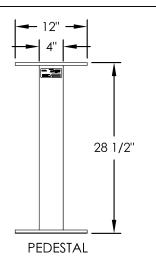
PRODUCT SERIES: vital TM CLUSTER BOX UNIT

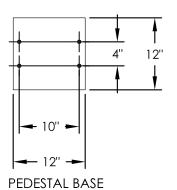


7	^{MODEL} 1570-8		REV	Α
<i>)</i> {	SCALE	NONE	LAS	7 REV DATE 9/26/2012
3	DRAWIN	IG NUMBER		DRAWN BY
47		1570 - 8CS		AFD



SIDE VIEW





BOLT PATTERN

DOOR CHART

DOOR TYPE	DIMENSION (HEIGHT x WIDTH)
TENANT	3-3/8"x12-13/16"
10" PARCEL	10-1/4"x12-13/16"
13" PARCEL	13-3/4"x12-13/16"
OUTGOING SLOT	3/4"x11-3/4"

NOTES:

57 5/8"

30 1/8"

1. This unit is approved for USPS and private applications.

FRONT VIEW

30 1/2" -

∞02□

∞03□

⊕04□

∞01 □

60WN

∞02□

6 03□

∞04□

∞01□

° **⊕** °

2. Decorative mailbox accessories sold separately and are USPS Approved products.

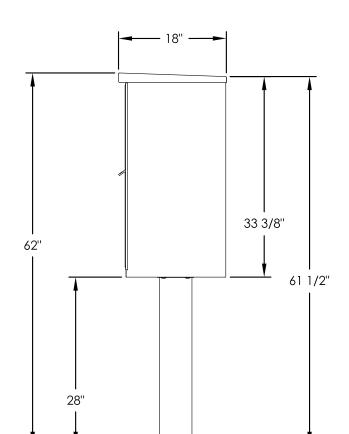
45"

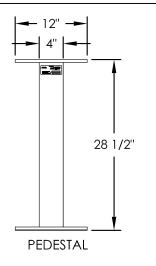
- 3. Pedestal should be installed with included Rudder Pad; mounting hardware not included, refer to installation manual for recommendations.
- 4. Florence "F" series CBU is Officially Licensed by USPS: License#CDSEQ-08-B-0012


PRODUCT SERIES: vital TM CLUSTER BOX UNIT



	^{MODEL} 1570-8		REV	Α
	scale N	ONE	LAST	7 REV DATE 9/26/2012
	DRAWING N	JMBER		DRAWN BY
7	157	0-8CS		AFD







BOLT PATTERN

DOOR CHART

DOOR TYPE	DIMENSION (HEIGHT x WIDTH)		
TENANT	3-3/8"x12-13/16"		
10" PARCEL	10-1/4"x12-13/16"		
13" PARCEL	13-3/4"x12-13/16"		
OUTGOING SLOT	3/4"x11-3/4"		

₀02 □ **∞**05 □ **∞**03□ ∞06 □ **∞**04□ **⊕**01 □ 57 5/8" 45" 30 1/8"

30 1/2" -

FRONT VIEW SIDE VIEW

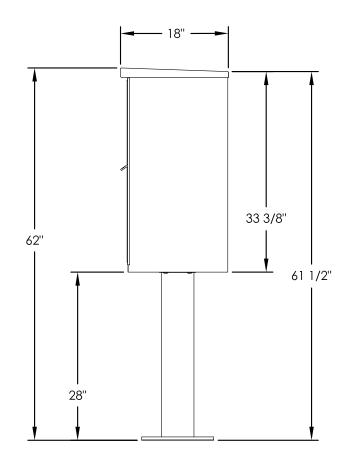
NOTES:

- 1. This unit is approved for USPS and private applications.
- 2. Decorative mailbox accessories sold separately and are USPS Approved products.
- 3. Pedestal should be installed with included Rudder Pad; mounting hardware not included, refer to installation manual for recommendations.
- 4. Florence "F" series CBU is Officially Licensed by USPS: License#CDSEQ-08-B-0012

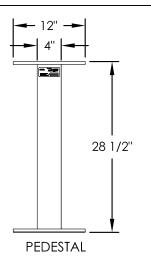
PRODUCT SERIES: vital $^{\text{TM}}$ CLUSTER BOX UNIT

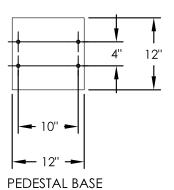


	MODEL	1570-8	REV	Α
	SCALE	NONE	LAS	7 REV DATE 9/26/2012
	DRAWIN	G NUMBER		DRAWN BY
7		1570 - 8CS		AFD



SIDE VIEW





BOLT PATTERN

DOOR CHART

DOOR TYPE	DIMENSION (HEIGHT x WIDTH)
TENANT	3-3/8"x12-13/16"
10" PARCEL	10-1/4"x12-13/16"
13" PARCEL	13-3/4"x12-13/16"
OUTGOING SLOT	3/4"x11-3/4"

NOTES:

57 5/8"

30 1/8"

1. This unit is approved for USPS and private applications.

FRONT VIEW

30 1/2" -

100 WN

∞05 □

∞06 □

₀02 □

∞03□

●04 □ **●01** □

2. Decorative mailbox accessories sold separately and are USPS Approved products.

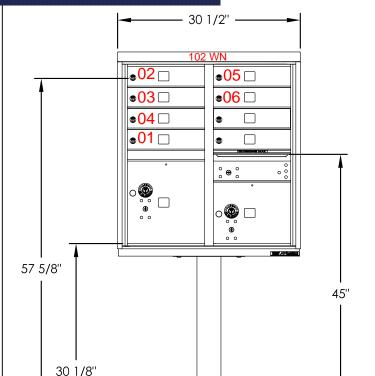
45"

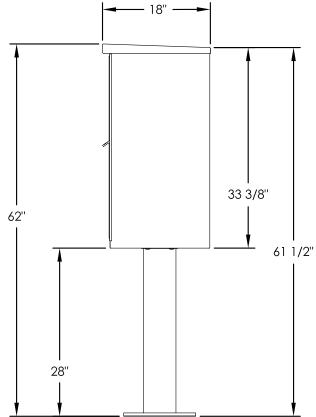
- 3. Pedestal should be installed with included Rudder Pad; mounting hardware not included, refer to installation manual for recommendations.
- 4. Florence "F" series CBU is Officially Licensed by USPS: License#CDSEQ-08-B-0012

PRODUCT SERIES: vital TM CLUSTER BOX UNIT

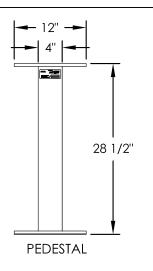


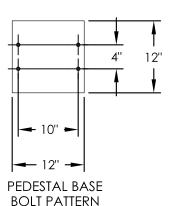
	^{MODEL} 1570-8	REV	Α	
,	scale NONE	LAS	rey date 9/26/2012	
3	DRAWING NUMBER		DRAWN BY	
7	1570 - 8CS		AFD	





SIDE VIEW





DOOR CHART

DOOR TYPE	DIMENSION (HEIGHT x WIDTH)
TENANT	3-3/8"x12-13/16"
10" PARCEL	10-1/4"x12-13/16"
13" PARCEL	13-3/4"x12-13/16"
OUTGOING SLOT	3/4"x11-3/4"

NOTES:

1. This unit is approved for USPS and private applications.

FRONT VIEW

- 2. Decorative mailbox accessories sold separately and are USPS Approved products.
- 3. Pedestal should be installed with included Rudder Pad; mounting hardware not included, refer to installation manual for recommendations.
- 4. Florence "F" series CBU is Officially Licensed by USPS: License#CDSEQ-08-B-0012

vital [™] CLUSTER BOX UNIT PRODUCT SERIES:



	^{MODEL} 1570-8	REV	Α
	scale NONE	LAS	7 REV DATE 9/26/2012
	DRAWING NUMBER		DRAWN BY
7	1570-8CS		AFD
	ı		I

Cecil Andrews <candrews@granbycon.com>

Mon, Mar 9, 2020 at 8:24 AM

To: "Young, Lorayne T - Boston, MA" <Lorayne.T.Young@usps.gov>

Cc: Jacob Bruneau < JBruneau@davissquarearchitects.com >

Good Morning Lorayne,

We had a meeting in your office in July 2019 for a project in the South End located on West Newton and Rutland Streets. As per your recommendation, we are providing wall-mounted compliant 4C units at the building entry vestibules (to replace outdated non-compliant models). Thank you

Additionally, we have eight (8) mandated accessible units suitable for occupancy by person(s) with physical disabilities. As such, we are proposing these (8) handicapped apartments utilize supplemental 4C pedestal mount units along the accessible route also in front of the buildings (main centralized boxes are located in vestibules as reviewed/ noted above - accessible only by stairs - and therefore not-accessibility complaint).

Please see attached the mailbox that are being proposed and a typical location of these mailboxes. The addresses of these mailboxes are as follows, 54, 56, 58, 60, 98, 100, 102 West Newton Street and 62/64 Rutland Street.

We are limited in options to satisfy USPS requirements and applicable Accessibility laws and believe this proposal to be the best. Might you please review this mailbox and these locations per the attachments and let me know if these will be acceptable to USPS?

Should you have any questions please feel free to contact me.

Thank you very much for your time.

Cecil Andrews Owner's Representative

Cecil D. Andrews II



462 Watertown Street Suite #3 Newtonville, MA 02460 617.558.9535(o) 617.448.7870(c) candrews@granbycon.com

[Quoted text hidden]

2 attachments



WNR_SKA-26B-R1_HC Unit Pedestal Mount Mailbox.pdf 343K



WNR_SKA-21.01_54WN Building Entry Plan.pdf 261K

Young, Lorayne T - Boston, MA <Lorayne.T.Young@usps.gov>

Tue, Mar 10, 2020 at 7:57 AM

To: Cecil Andrews <candrews@granbycon.com>

Cc: Jacob Bruneau <JBruneau@davissquarearchitects.com>, "Halliday, Denise M" <Denise.M.Halliday@usps.gov>, "Young, Lorayne T - Boston, MA" <Lorayne.T.Young@usps.gov>

Hi Cecil,

The Postal regulation for delivery is one delivery location per address, you will need to have all the deliveries together either outside all in a CBU or all in the lobby. Would you like to meet and go over this? if so let me know what works for you.

Best,

[Quoted text hidden]

2 attachments



WNR_SKA-26B-R1_HC Unit Pedestal Mount Mailbox.pdf 343K



WNR_SKA-21.01_54WN Building Entry Plan.pdf 261K