





BACK WALL / SLOPE

The north side of the park slopes up to a chain link fence. A retaining wall is pres-ent along the northeastern edge of the park by the toddler swings.



Crowley Cottrell, LLC 281 Summer St, 6th Floor Boston, MA 02210 617.338-8400 crowleycottrell.com




BENCHES





FENCES

A 4' chain link fence is located along the northern/eastern property line. Additional chain link fenc-ing is located along the south/west of the park with a gate at the west entrance.




There are five benches located in the playground area. Two benches are located outside of the park fence. The benches are all backed and made of painted wood with steel.



### **PICNIC AREA**

Asphalt picnic area in the middle of the play ground area. Furnishings include two accessible picnic tables and two backed benches.



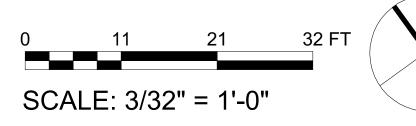
### VEGETATION

A row of 8 trees is located along the East Glenwood Ave. in good health. There area three smaller trees along the eastern property line, one of which is in poor condition. Tree canopy from adjacent trees along the northern edge extends into park.


CURBS & PAVING



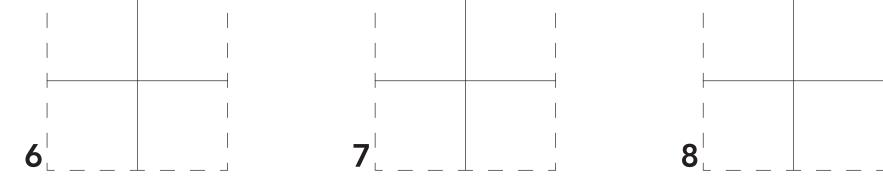
Concrete curbs are located between paths, lawn, and existing play areas with +/- 6 inch difference in elevation. All walkways and picnic area are asphalt.



**AMATUCCI PARK EXISTING CONDITIONS** OCTOBER 27, 2018 **AGES 2-5** 










Crowley Cottrell, LLC 281 Summer St, 6th Floor Boston, MA 02210 617.338-8400 crowleycottrell.com

RATE THE VALUE OF

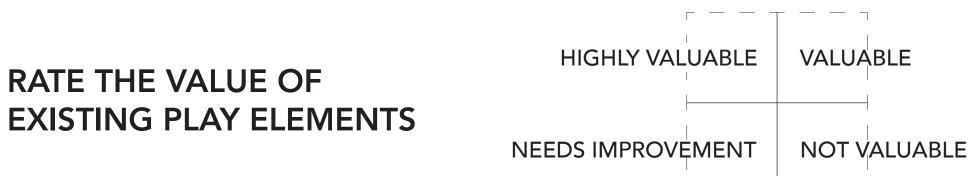








7



∟ \_ ⊥

\_\_\_\_\_

5

AGES 5-12

**AMATUCCI PARK EXISTING PLAY EQUIPMENT** OCTOBER 27, 2018

8

# **SOCIAL / EMOTIONAL**

SEATING + TABLES AREAS, THEMATIC PLAY ELEMENTS, PLAY HOUSES









Crowley Cottrell, LLC 281 Summer St, 6th Floor Boston, MA 02210 617.338-8400 crowleycottrell.com

## PHYSICAL

DISH SWINGS, SWINGS, MONKEY BARS, MOVABLE OBJECTS, BALANCE

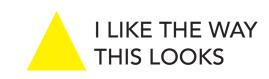














THIS KIND OF PLAY IS IMPORTANT








**AMATUCCI PARK** PROPOSED PLAY EQUIPMENT OCTOBER 27, 2018

# SENSORY

PUSH/PULL ELEMENTS, VARIED TEXTURES + COLORS, MOVABLE OBJECTS, SPINNING, ROCKING









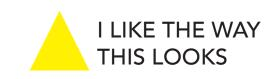
Crowley Cottrell, LLC 281 Summer St, 6th Floor Boston, MA 02210 617.338-8400 crowleycottrell.com

## COGNITIVE ROPE CLIMBERS, LINKED PLAY ELEMENTS












THIS KIND OF PLAY IS IMPORTANT



**AMATUCCI PARK** PROPOSED PLAY EQUIPMENT OCTOBER 27, 2018

# COMMUNICATION

TALK TUBES, SLIDES, THEMATIC PLAY ELEMENTS, TRIKE TRACKS, SEE SAWS









Crowley Cottrell, LLC 281 Summer St, 6th Floor Boston, MA 02210 617.338-8400 crowleycottrell.com

### **STYLES OF EQUIPMENT**



WOOD

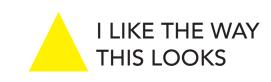


MODERN





TRADITIONAL





THIS KIND OF PLAY IS IMPORTANT

NO WAY











AMATUCCI PARK PROPOSED PLAY EQUIPMENT OCTOBER 27, 2018